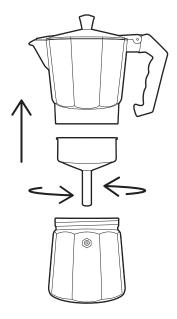
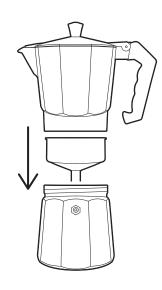
## **PERCULATOR**









1

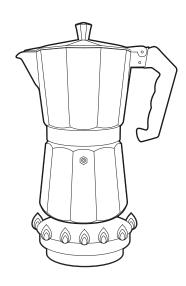
Unscrew the top section and remove the coffee filter.



Fill the coffee filter with ground coffee and the bottom section with water (ensuring the water level is below the overpressure valve).




Screw the top section and filter back onto the bottom part.



Place the percolator on a heat source.

4



Wait until the water reaches a rolling boil, then continue until the sputtering stops.



Your coffee is ready to enjoy!

BO-CAMP.COM NL-5126 PT 4